

15

ENERGY STORAGE SYSTEM TO MEET CHALLENGES OF 21st **CENTURY- AN OVERVIEW**

Bharat Raj Singh¹ & Dr. Onkar Singh²

¹Prof.Bharat Raj Singh is Dean-Admin & Head of Department-Mechanical Engineering, Sagar Institute of Technology & Management, Barabanki-225001, UP, INDIA Email:brsinghlko@yahoo.com ²Dr.Onkar Singh is Professor, Department of Mechanical Engineering, Harcourt Butler

Technological Institute, Nawabganj, Kanpur-208002, UP, INDIA E-mail: onkpar@rediffmail.com.

ABSTRACT

The worldwide current problem is to find out the non-conventional resources as best alternative to fossil fuel and make sustainable energy future. Present paper deals with the study of alternative fuel for automobile engines with a special emphasis on compressed air driven engine. A proposal has been put forward for 21st century energy storage system & its uses for running the compressed air engines / turbines.

Keywords: Fossil fuel, Non-Conventional Energy, Emission, Sustainability, Compressed air, Air turbine.

1.0 INTRODUCTION

Since worldwide conventional energy resources is depleting very fast, it necessitates the search of alternatives resources such as Non- Conventional Energy Sources and Renewable Energy Sources, for sustainability to fossil fuel and other available resources of energy. As per recent study, about 80 % of fossil fuel is being consumed in transport (e.g., Cars, Buses, Trucks, Trains, Power houses, Room heating devices etc.). In 1956, an US based Chief Consultant and Oil Geologist Marion King Hubert [1] predicted that if oil is consumed with high rate, US Oil production may peak in 1970 and thereafter it will decline. He also predicted that other countries may attain Peak Oil day within 20-30 Years and many more may suffer with oil crises within 40 years, when Oil wells are going to dry.

India's vehicular pollution is estimated to have increased eight times over the last two decades. This source alone is estimated to contribute about 70 per cent to the total air pollution. With 243.3 million tons of carbon released from the consumption and combustion of fossil fuels in 1999, India is ranked fifth in the world behind the U.S., China, Russia and Japan. India's



contribution to world carbon emissions is expected to increase in the coming years due to rapid mitigation of population to urban area thereby increasing vehicular usage, continued use of older and more inefficient coal-fired and fuel power-plants. The peak oil year may be the turning point for mankind which in turn led to the end of 100 years of easy growth, if sustainability of energy [2] is not maintained on priority. It may end up a better world.

This paper deals with study of the contribution of Non-Conventional Energy resources such as Solar Energy, Wind Energy, Bio-mass, bio-gas, Hydrogen, Bio-Diesel and Energy Storage System especially Compressed air to maintain sustainability to 21st Century for running the zero pollution engines for lighter vehicles. It can contribute to society for better future; environmentally and ecologically.

2.0 SUSTAINABILITY TO ENERGY SOURCE

It is fact that "Sustainability is nothing but meeting the needs of current and future generations through simultaneous environmental, social and economic improvement" [3] and the Sustainability to energy source is nothing but to preserve the oil and make brighter future of mankind by adding alternative energy sources such as Non-Conventional and or Renewable Energy which is going to help current problem to some extent. Now worldwide researchers, inventors are paying full attention towards this issue. The Energy Storage System or Power Conversion System is the only solution for 21st century energy sustainability.

From above it is evident that by greater use of fossil fuel, there are two distinct reasons to search alternative to fossil fuel and make sustainable energy source; the first one is depletion of oil resources and other one is higher rate of emission due to rapid use of hydrocarbon fuel.

2.1 Fossil Fuel Depletion

It is known fact that about 100 years ago our researches had gone towards hydrocarbon energy (i.e. petroleum product) as main energy source and now causing civilization vulnerable by its depletion in supply. Many researchers, technologists and scientist have spoken [3, 4] as to why alternative to fossil fuel is required?

2.2 Effect on Environment and Ecology

It is observed that with increasing pace of civilization, uses of transport have become essential part of life and increasing in geometrical progression. This is leading to very hazardous condition due to high rate of pollution.

- 2.2.1 Automobile Emission: Emissions from an individual car are generally low. But when millions of vehicles on the road add up, the personal automobile is the single greatest polluter, as emissions.
- **2.2.2 Automobiles & Ozone**: Ozone in the upper atmosphere (the "ozone layer") occurs naturally and protects life on earth by filtering out ultraviolet radiation from the sun. Ozone is not emitted directly but is formed in the atmosphere through a complex set of chemical reactions involving hydrocarbons, oxides of nitrogen, and sunlight. Thus Ozone at ground level is a noxious pollutant.
- 2.2.3 Automobiles and Carbon Monoxide: Carbon monoxide results from incomplete combustion of fuel and is emitted directly from vehicle tailpipes. Incomplete combustion is most likely to occur at low air-to-fuel ratios in the engine, causing health hazards.



2.2.4 Auto Emission Control Act: In the early 1950's typical new cars were emitting nearly 13 grams per mile hydrocarbons (HC), 3.6 grams per mile nitrogen oxides (NOx), and 87 grams per mile carbon monoxide (CO). Since then, the US Government in 1995 has set standards to bring down levels of these pollutants to 0.25 gram per mile HC, 0.4 gram per mile NOx, and 3.4 grams per mile CO. The standard for evaporative HC emissions is 2 grams per test, which is being followed by all the countries of the world.

3.0 CONTRIBUTION TO ENERGY BY NON- CONVENTIONAL ENERGY SOURCE

Many researches are being carried out to find the alternative to fossil fuel. Apart from them nonconventional energy such as Photocell battery operated vehicles, hydrogen cell, windmill operated devices, Bio diesel and Di-methyl Ether are being used as an alternative to fossil fuel.

3.1 Use of Wind Energy:

Windmills are being used very effectively for irrigation as well as power generation, where high velocity air is running in atmosphere, due to geological conditions. Wind power [20] is the kinetic energy of wind, or



Fig.2 Wind Farm

the extraction of this energy by wind turbines. In 2004, wind Farm power [Fig.2] became the least expensive form of new power generation, dipping below the cost per kilowatt-hour of coalfired plants. Wind power is growing faster than any other form of electrical generation, at about 37%, up from 25% growth in 2002. In the late-1990s, the cost of wind power was about five times than it cost in 2005. The downward trend is expected to continue as larger multi-megawatt turbines are mass-produced.

3.2 Bio-Diesel: Biodiesel is a renewable fuel obtained from vegetable oils [Fig.3], animal fats, and recycled cooking oils. Biodiesel offers many [5, 6] advantages. It can be used in several different ways such as use 1% to 2% Biodiesel as a lubricity additive. It can blend 20% Biodiesel with 80% diesel fuel (B20) for use in most applications that use diesel fuel. It can even be used in its pure form (B100) while taking proper precautions.






Fig. 3 Jatropha

The use of Bio diesel are tested for various parameters and blending of Bio Diesel up to 18-20 % is found most efficient for the running of the vehicle and also pollution limits due to hydrocarbon (HC), Carbon-mono oxide (CO) and nitrogen (NOx) are found well within the emission limits prescribed by Emission Protection Act in 1995.

- **3.3 Dimethyl Ether:** Demonstration on Dimethyl Ether while carried out it was found that CO emission is lower than Propane and n-butane over a broad range. It is also noticed that oxygen blending 4 % wt in the fuel blend and it is observed that the emissions can be reduced by as much as 28 % when compared with premium diesel.
- **3.4 Hydrogen Cell Vehicle:** Hydrogen gas does not occur naturally in the Earth's atmosphere and the gas must be artificially produced. Currently hydrogen used in the manufacture of ammonia is produced by reacting steam with methane. The most practical method of generating hydrogen is the electrolysis of water. This process is about 65% efficient and because of this hydrogen will always be more expensive than the energy used to produce it. The recent development in Hydrogen cell car [7, 8] was done by USA based inventor who has demonstrated the Hydrogen Fuel Cell Car at 15th Annual US Conference & Hydrogen Expo, 2005 and liquid nitrogen automobiles [9], projecting the scope of its market in different country.
- 3.5 Photovoltaic Cell: Non-conventional energy is the source available in nature and do not effect imbalance in atmospheric ecology. Worldwide uses are being made for electric photocell to generate electric power and power so generated are utilized to be stored in batteries, which finally gives power to use for light, run small electric motors. The largest PV array in the world, located in Germany, produces 10 megawatts of electricity.
- **3.6 Solar Thermal Power Generation:** Solar thermal power is quietly becoming a significant source of electricity in the Southwest. In the desert south of Las Vegas, crews working on a project called Nevada Solar One [Fig.4] are assembling a parabolic trough





Fig. 4 Solar Power Plant

of curved mirrors connected in a huge array. At the center, a closed-loop tube will be filled with oil that will be heated by the sun. The hot oil will flow around the 400-acre project and into a building where it will turn water into steam. It, in turn, will turn a steam turbine, which will make electricity. This Unit will produce 64 megawatts enough to provide power to 40,000 homes in the Las Vegas area.

4.0 BALANCING THE ENERGY BY STORAGE SOURCE

There are two systems for energy back-up; one is Power conversion and other one is Energy storage which may provide sustainable energy and emission free environment.

4.1 Power Conversion System

The Power Conversion System (PCS) is a vital part of all energy storage systems [10]. It interfaces the energy storage, the energy storage device and the load (the end-user). PCS cost is significant and it can be greater than 25% of the overall energy storage system. PCS cost range from \$100/kW for UPS markets to \$1200/kW for stand alone markets have been seen. Some of the major PCS markets include:

- Motor drives
- Power supplies
- UPS (uninterruptible power supply)
- Electric vehicles
- Inverters/Converters for solar-hybrid systems, Micro-turbines, Fuel cells, Wind turbines

These storage systems operate in varying environments and electrical conditions. In most of the storage systems there are many different types of Battery Technologies and with the different designs, there are advantages under specific operational conditions. It is important to understand the capabilities and limitations of each storage technology. Types of Battery Storage Technologies are listed below:-

- Lead-Acid Battery: It is a low cost and popular storage choice for UPS. The amount of energy (kWh) that a lead-acid battery can deliver is not fixed and depends on its rate of discharge.
- Li-Ion -Lithium Ion Battery: The main advantages of Li-ion batteries, compared to other advanced batteries, are high energy density (300 - 400 kWh/m3, 130 kWh / ton), high efficiency (near 100%) and long cycle life (3,000 cycles @ 80% depth of discharge).



- NaS -Sodium Sulfur Battery: Such battery is producing about 2 volts; process is reversible and is kept at about 300 degrees C to allow this process.
- PSB Polysulfide Bromide Flow Battery: It provides a reversible electrochemical reaction and producing about 1.5 volts across the membrane and battery works at room temperature.
- VRB -Vanadium Redox Flow Battery: The cell voltage is 1.4-1.6 volts. The net efficiency of this battery can be as high as 85%.

4.2 Energy Storage System

4.2.1Super Capacitor: Electrochemical capacitors (EC) store electrical energy in the two series capacitors of the electric double layer (EDL), which is formed between each of the electrodes and the electrolyte ions. The distance over which the charge separation occurs is just a few angstroms. The capacitance and energy density of these devices is thousands of times larger than electrolytic capacitors. The asymmetrical capacitors that use metal for one of the electrodes have a significantly larger energy density than the symmetric ones and have lower leakage current.

4.2.2 Flywheels: Most modern flywheel energy storage systems [11] consist of a massive rotating cylinder (comprised of a rim attached to a shaft) that is substantially supported on a stator by magnetically levitated bearings that eliminate bearing wear and increase system life. To maintain efficiency, the flywheel system is operated in a low vacuum environment to reduce drag. The flywheel is connected to a motor/generator mounted onto the stator that, through some power electronics interact with the utility grid. Some of the key features of flywheels [Fig.8] are little maintenance, long life (20 years or 10s of thousands of deep cycles) and environmentally stored inert material. The energy can be approximated by:

$$E = (I\omega^2)/2 = (mv^2\omega^2)/2 = (mv^2)/2$$

where ω is the rotational velocity (rad/sec), I the moment of inertia for the thin rim cylinder, m is the cylinder mass and v is linear rim velocity.

5. 0 COMPRESSED AIR AS A 21ST CENTURY ENERGY STORAGE SYSTEM

The air engine technology is very old and was in process of development parallel to combustion technology. It is on record that Sterling air engine was developed in 1790-1810, but due to some limitations much work was not carried out. The uses of such engines are limited such as in Coalmines where fire problem are predominant and other high flammable places where fossil fuel vehicles are not advisable to be utilized. The technology again took its rolling pace in 1979 when cost of petroleum product had gone very high, but from 1979 to 1998 much work did not take place.

Since the last two decades lot of researches are being made to tap down air freely available in atmosphere and compressing it for storage in cylinders for its further use. This compressed air can be used to run combustion engine with mixture of gas and air getting fired at compression stroke at TDC. Compressed air helps for fire stroke when ignition takes place. Thus efficiency of IC engine gets improved and without running all four stroke cycle it runs on two



stroke cycles. The air engines so far developed [12, 13] are basically running on hybrid such as compressed air and gases and are not 100% zero pollution.

- **5.1 Availability of Air:** Air is natural source and available freely in atmosphere, which can be stored after compressing it to desired pressure such as 90- 350 psi. This is the only source, which can be stored at very high pressure and can be retained without any loss after lapse or with passage of time. Compressed air can drive many domestic appliances such as vacuum cleaner, mixers, pumps, electric generator when electric power fails instead of using inverter to have clumsy arrangements of battery etc.
- **5.2 Sustainability, Economics and Advantages:** Compressed air is most sustainable. It has no volatility or temperature or much weather effect. Once compressed air is stored through compressor, it will be available at any time without any loss of pressure. Thus sustainability of compressed air is much better compared to other available alternate of fossil fuel. Battery needs constant maintenance even for charging & discharging cycle. Hydrogen Cell is very costly due to its storage problems. Wind Mills, Photo Cells also need some storage devices may be of high bank capacitors or batteries, which will need constant and recurring expenditures on its upkeep.
- 5.3 Influences on Environment and Ecology: The light vehicles presently running on fossil fuel releases tail pipe emission and creates imbalances to ecology, ultimately hazardous to public health. Compressed air as an alternate for running light vehicles using air turbine will have no ill effect on ecology and reduce the health hazards.
- **5.4 Cost Comparison:** In case the compressed air is being used in place of fossil fuel, the air is freely available in atmosphere and offers zero cost of basic working fluid and the cost involvement in its compression is also nominal. The costing analysis for the vaned air turbine based engine under study is as detailed below;
 - Cost of 7.5 to 10 HP electric motor coupled with 2-3 stage compressors: Rs. 25,000.00
 - Cost of electricity for filling the compressed air cylinder once*: Rs. 5.00 to Rs. 7.00
 - *Consumption of electric power for running it for 5-10 min to fill the cylinder of 1.2 m long & 0.65 m dia at 15-20 bar (225 – 300 psi) may cost {(10 kwh X Rs 4.00# to 5.00#) / 7=Rs.5.00 to 7.00} including depreciation, running and maintenance of compressor
 - * Cost of electricity per unit in Rupees
 - Once filed compressed air cylinder can run vehicle up to: 40 km
 - Cost of running vehicle per km using compressed air: Re. 0.12 to Rs. 0.17
 - Present cost of running vehicle per km using hydrocarbon fuel: Re. 0.62 to Rs. 0.75

This shows that the motor bike may run 40 km in Rs.5.00 to Rs. 7.00, where as cost of same travel distance with hydrocarbon fuel may be around between Rs. 25.00 to Rs.30.00 and hence compressed air cost is almost one fifth of fossil fuel cost. On other hand in the absence of fossil fuel combustion, air as working fluid offers advantage of giving zero pollution engines. Thus the use of compressed air is economical too apart from being environmental friendly.

6.0 UTILIZATION OF COMPRESSED AIR AS AN ALTERNATIVE TO FOSSIL FUEL



India is developing country and average per person income is very low to meet out the minimum requirement of person. Maximum population of country is still living in villages where transport is either bi-cycle or motorbike. Current hike of fossil fuel are increasing tremendously up to 30-40 % every year. With this pace by 2010 prices may go double than what is today and by 2030-40, it may touch to Rs.1000 per litre. A time will come when common person would not be able to purchase fuel to run the motorbike. It is not only due to rate of increase of vehicles in India, but it is a worldwide problem due to the 80 % of fossil fuel being consumed in transport with increasing mobility of persons and transportation of daily consumable materials through road transport. Thus, it is the need of the day to explore possibility of alternatives for fossil fuel to make environment free from emission & make children healthy (Singh Onkar & Singh BR-2006).

6.1 Model of Air Turbine

Present objective is to develop an air engine using air turbine with output of 6.85 HP to 7.50 HP at 500 to 2000 rpm, which will be suitable for a motorbike. Various steps involved in the development of engine are as given separately. A cylinder of compressed air is proposed to have minimum capacity of storing air for requirement of 30 min running at initial stage and maximum pressure of 200-300 psi. The Air Turbine with dual inlet and exhaust has been taken into consideration to produce high rpm to match 2000-2500 rpm. Compressed air storage cylinder is designed so that it produces constant pressure for minimum variation of torque at low volume of compressed air [14].

A spring loaded baffle is installed into the cylinder to regulate the constant air pressure. The Air Turbine is designed with spring-loaded vanes to maintain regular contact with elliptical bore, to produce optimum torque [15-18]. Above air turbine is being designed to meet out the all-minimum parameters of motorbike to have efficient and fossil fuel free running.

6.2 Design considerations for Air Turbine

6.2.1 Empirical Requirements

Required Air pressure: 60-150 psi (assumed)

*Speed: 3000 rpm

*Torque: 9.6-10 Nm

P-V Ratio: 4 / 5

Note: - *Data based on Performance of commercially available motorbike (7.2 HP)

6.2.2 Principle

For novel air turbine the high pressure air is the driving force at ambient temperature. The impulse and dynamic action of high pressure are responsible for the shaft work from air turbine.

It is reverse process of vane type air compressor. Considering the isotropic expansion of air entering the Air Motor having n vanes, theoretical work is given as under: -

$$w = n \left(\frac{\gamma}{\gamma - 1}\right) p_1 v_1 \left\{ 1 - \left(\frac{p_4}{p_1}\right)^{\frac{\gamma - 1}{\gamma}} \right\} - n \left(p_4 - p_5\right) v_4$$

 \rightarrow (1)

Where w = Theoretical Work done,



 $p_1 \& v_1$ are Pressure & Velocity respectively at which air strike the Turbine, $p_4 \& v_4$ are Pressure & Velocity, respectively at which maximum expansion of air takes place, p_5 is the Pressure at which Turbine releases the air to atmosphere.

6.3 Single Inlet & Exhaust model for Air Turbine

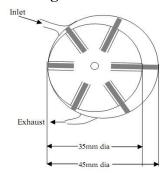


Fig. 5 Air Turbine –Concept & Cycle From equation (1) "w" can be re-written [19] as,

Fig.6 Polytropic cycle for Air Turbine

Applying Lagrange's Multiplier to find out Optimum value of Shaft-Work,

$$\frac{\partial w}{\partial v_4} = 0 \qquad \Rightarrow (3)$$

$$\frac{\partial w}{\partial p_4} = 0 \qquad \Rightarrow (4)$$

It is found that

$$p_4 = p_5 \cong 1.0 Atm \operatorname{Pr} or 1.0132 bar \rightarrow (5)$$

and
$$p_4 = \left(\frac{v_4}{c}\right)^{1-k}$$

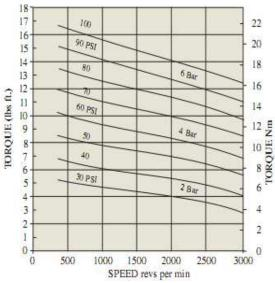
when $\frac{\gamma - 1}{\gamma} = k$ (constant) and $c = p_1^{1-k} . v_1$ are assumed.

From the above, it is clear that for optimal shaft work, p_4 should be approximately equal to p_5 and has direct relation with v_4 , $p_1 \& v_1$, where $(p_1^{1-k}.v_1)$ is taken as a constant.

6.3.3 Results and Discussions

From the theoretical calculations, results obtained at different pressure and rpm relations between "Air Consumption & Speed" as well as "Torque & Speed" are drawn.





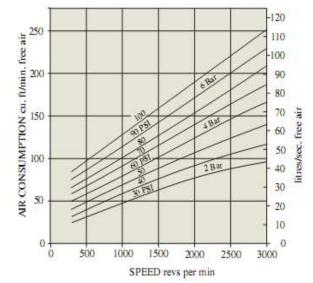


Fig-7 Air Consumption versus Speed

Fig-8 Torque versus Speed

From the above [Fig. 7 & 8], it is evident that at starting speed 550 rpm 5-6 bar air pressure is required and for normal speed of 2000-2500 rpm can be achieved at 3-4 bar air pressure with lower Consumption of Air, if the negative forces acting due to higher pressure difference between P_4 to P_5 are almost eliminated (see Equ.1) which satisfies the optimal conditions.

7.0 CONCLUSIONS

In view of fast depleting fossil fuel reserves and growing energy requirements, it has become inevitable to look into for alternative sources of energy. Biodiesel, Solar Energy, Wind Energy, Photovoltaic Cell, has immense potential for being used as an alternative to fossil fuel but future technology will depend on Energy Storage System. Following conclusions are also drawn from present study:-

- Peak oil is turning point for mankind and the 100 year of easy growth may end, if self sufficient & sustainable of energy is not maintained on priority.
- Solar Energy Power Stations, Wind Power Stations and Nuclear Power Stations will also become future Power generation source in big way.
- The atmospheric air having enormous potential as working fluid, can be compressed and stored as in a Energy Storage Container and may be utilized with new transport technology of 21st century.

REFERENCES:

- [1] Hubert M.K., US Geologist (1956)-Peak Oil Curve-1956- at http://www.hubbertpeak.com/de/lecture.html .
- [2] Aleklett K. and Campbell C.J. (Feb.2004) "The Peak and Decline of World Oil and Gas Production" Oil Production.
- [3] First International Workshop on Sustainable Habitat Systems Concept and Technology Architectural Institute of Japan, Kyushu Branch Date: December, 10, 2004 (10:00 18:00), Venue: ACROS Fukuoka.



- [4] THE PLANNING GROUP, ENV. Australia Sustainable & Land Development Study.
- [5] Singh Onkar & Singh B.R. October'13th -15th, 2006 Bio-Fuel Vision-2015 -Proceedings of International Conference at Bikaner, India "Necessity & Potential for Bio-Diesel Use in India" Page 71.
- [6] ABI Research- March'16th 2004 "Wind Turbines" Market Wire, NY.
- [7] Honton E. J. (April'2004) "The Hydrogen Fuel Cell Car" presented at 15th Annual US Conference & Hydrogen Expo-2005.
- [8] Rose Robert, William J. Vincent- February' 2004- "Fuel Cell Vehicle World Survey 2003"-Break through Technologies Institute, Washington, D.C.
- [9] Knowlen C., Bruckner A. P., Mattick A.T., and Hertzberg A. (1998) Society of Automotive Engineers, Inc. - "High Efficiency Energy Conversion Systems for Liquid Nitrogen Automobiles"-AIAA vol. 98-pp1898.
- [10] GOVT. OF WA, Focus on the Future- The Western Australian State Sustainability Strategy – Consultation Draft, 2002, p.8.
- [11] Summary of State-of-the-Art Power Conversion Systems for Energy Storage Applications http://infoserve.sandia.gov/sand_doc/1998/982019.pdf
- Guy and Negre Cyril (2004) "Compressed Air The Most Sustainable Energy [12] Carrier for Community Vehicles"- Speech in front of assembly at Kultur gathered for "Fuel Cells World" Tuesday 29th June' 20004.
- Rocha Beau de (Otto) –(25th Sept'2005) Quasiturbine zero pollution cars using [13] gasoline at Korea.
- [14] Singh B.R. & Singh Onkar - (2006) - "Compressed air as an alternative to Fossil Fuel for Automobile Engines" International Conference at Lucknow, India on 10th-11th June, 2006 - Proceedings pp 179-191.
- Schreck S. & Robinson M. (Nov' 2004) "Tip Speed Ratio Influences on [15] Rationally Augmented Boundary Layer Topology & Aerodynamic Force Generation" -Journal of Solar Energy Engg.-Vol.126 pp1025-1033.
- Selig Michel S. (2004) "Wind Tunnel Aerodynamics Tests of Six Airfoils for [16] use on Small Wind Turbines" -ASME-Nov'2004.
- Fuglsang P., Bak C., Gunna M. ASME- Nov'2004 "Design and verification of [17] the Ris0-B1 Airfoil-family for Wind Turbines". Vol.126 pp 1002-1008.
- Gorla Rama Subba Reddy- 2005- "Probabilistic Heat Transfer and Structural [18] Analysis of Turbine Blade" - IJTJE - Vol. 22, pp 1-11.
- Singh Onkar & Singh B.R. (2008) "Development of Novel Air Turbine" [19] International Conference at Honolulu, Hawaii-on 17th-22nd Feb. 2008; Paper ref: ISROMAC 12-2008-20046.